

Unfolding and Panel Layout Instructions

102' x 50' Example (102' = To be unfolded; 50' = To be rolled out)

Note: Please verify the white side of the cover will face upward when unfolding to avoid rolling out backwards and having to reposition an open cover. Cover seams should run vertically over the pile to allow for rain run-off from the pile.


This is a typical cover size being unfolded and does not represent all FeedFresh[®] cover variations.




Unroll entirely across the **Width** of the pile.



Unfold accordian-pleats along the **Length** of the pile.

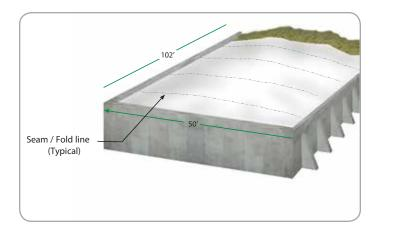


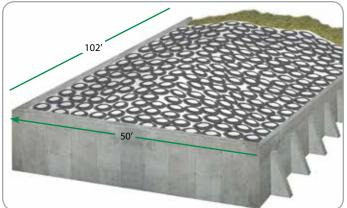


Final Layout

VIAFLEX Silage Covering Recommendations

Covering is extremely important to keep air and moisture from penetrating into the silage mass. Plastic should be weighted down with some form of dunnage to keep the plastic tightly secured and in direct contact with the silage mass.







VIAFLEX, INC. 821 W Algonquin Street Sioux Falls, SD 57104 Ph: +1 (605) 335-0174 • TF: +1 (800) 635-3456 © 2022 VIAFLEX, INC. All rights reserved.

Note: To the best of our knowledge, these are typical installation procedures and are intended as guidelines only. VIAFLEX MAKES NO WARRANTIES AS TO THE FITNESS FOR A SPECIFIC USE OR MERCHANTABILITY OF PRODUCTS OR GUIDELINES REFERRED TO, no guarantee of satisfactory results from reliance upon contained information or recommendations and we disclaim all liability for resulting loss or damage. 27-0047 09/22